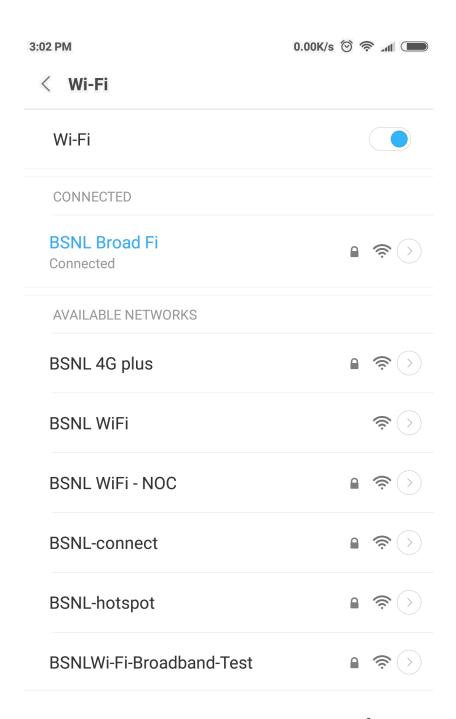


MOBILE DATA OFFLOADING SERVICES FROM BSNL using 4G Plus!

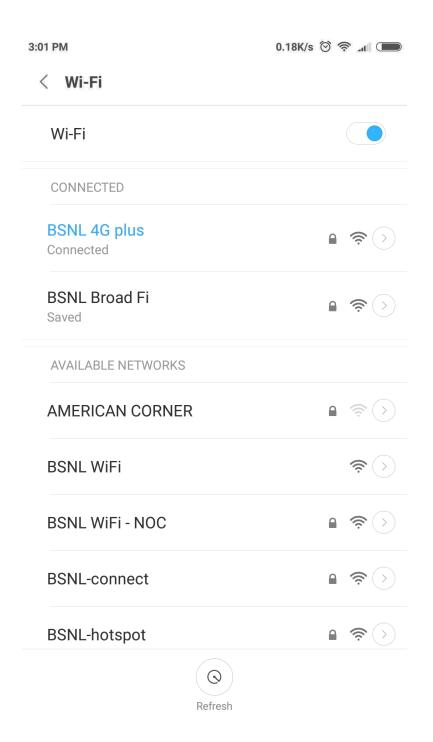
This service is used to offload data from BSNL mobile – Prepaid & Postpaid, with valid DATA Plan/balance in your account.

The procedure mentioned below is applicable only for EAP SIM compatible mobile hand sets.

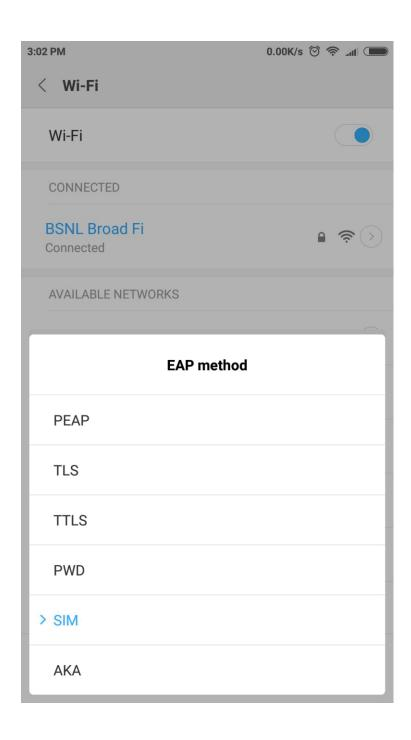
(For Non EAP mobile scenario kindly refer to the procedure using Portal)



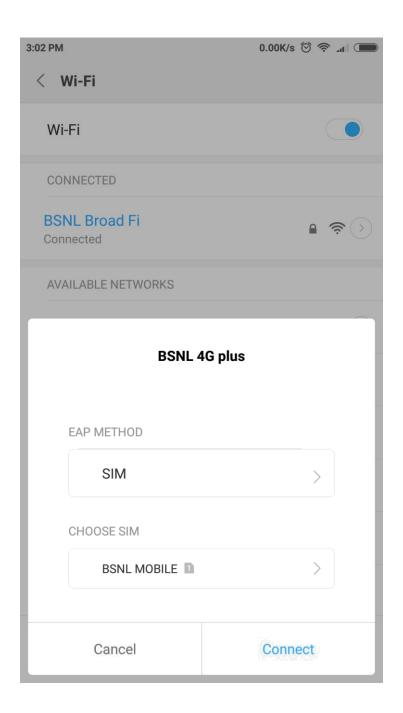
STEP 1: Turn on your WLAN/WiFi in mobile hand set. The list of SSIDs will be shown as above.



STEP 2: Choose BSNL 4g Plus. You will be redirected to a menu as in the next page.



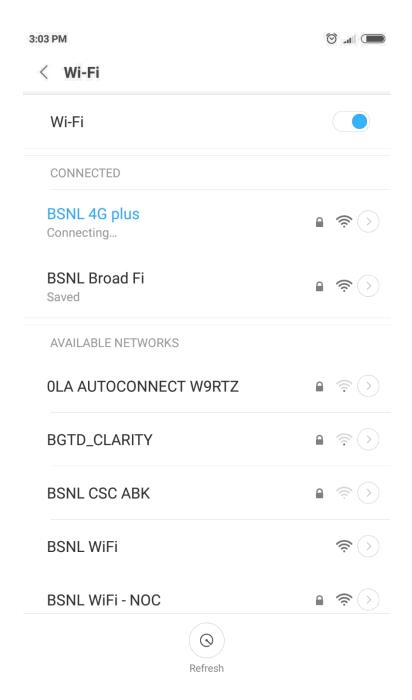
STEP 3:Choose the EAP method as SIM.



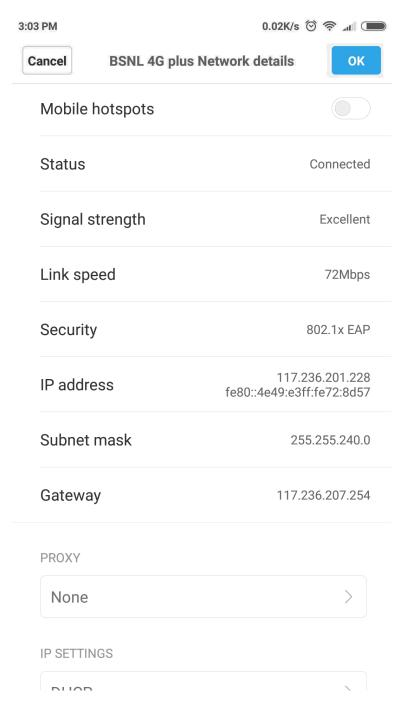
STEP4: If you are having dual sim hand sets, select bsnl mobile sim.

For Single Sim mobiles choose the default option .

Click on connect



STEP 5: Wait for few seconds till it get connected.



STEP 5: YOU ARE CONNECTED.ENJOY BROWSING!!
NOTE: Cross check by the public ip allotted.